

22-23 Climate Survey for Students

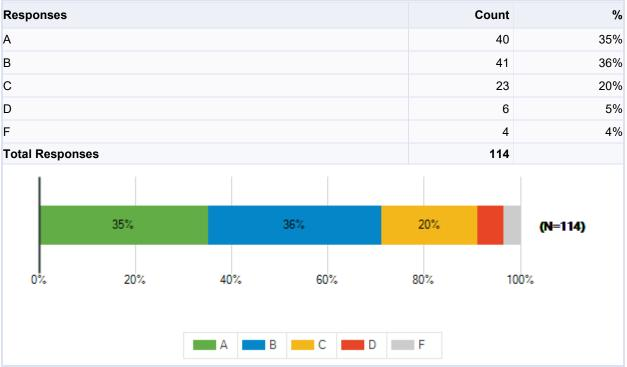
Survey Results

Tamarron Elementary

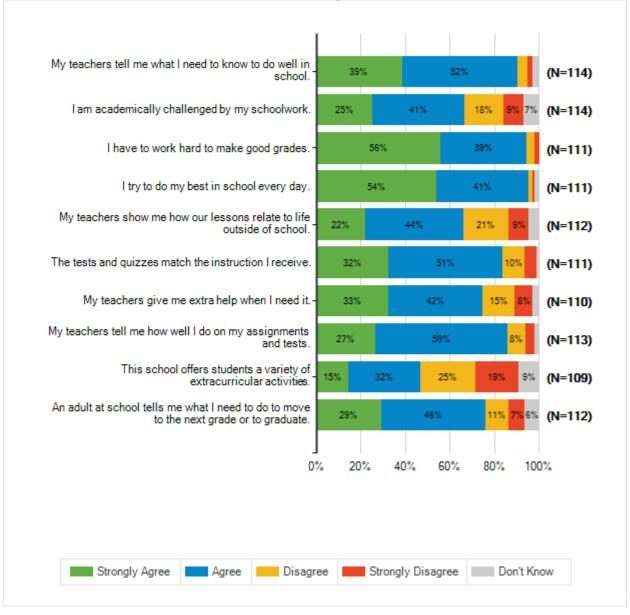
Lamar Consolidated ISD February 1 - March 21, 2023



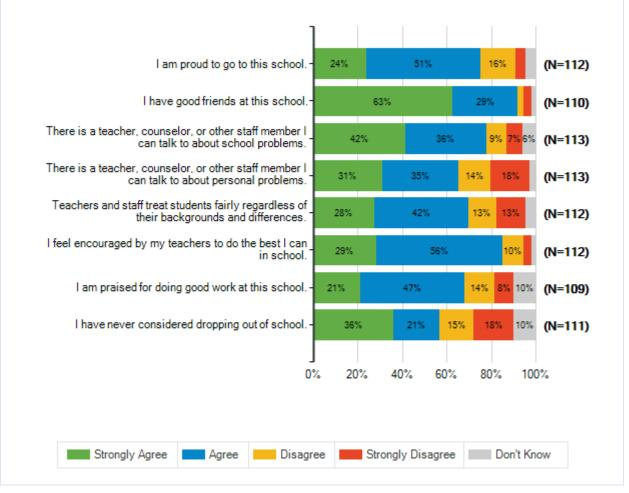
Students receive grades of A, B, C, D or F to report the quality of their work. What grade would you give the overall quality of the education at your school? On this scale, A represents outstanding, C is average and F is failing.



	ibsp w strongly do you agree or d	lisagroo wit	h oach of th	o following st	atomonte?		
i i c		Strongly Agree	Agree	Disagree	Strongly Disagree	Don't Know	Total Responses
	My teachers tell me what I	44	59	5	3	3	
(a)	need to know to do well in school.	39%	52%	4%	3%	3%	114
	I am acadomically shallonged	29	47	20	10	8	
b)	I am academically challenged by my schoolwork.	25%	41%	18%	9%	7%	114
		62	43	4	2	0	
(c)	I have to work hard to make good grades.	56%	39%	4%	2%	0%	111
		60	46	2	1	2	
(d)	I try to do my best in school every day.	54%	41%	2%	1%	2%	111
	My teachers show me how	25	49	23	10	5	
e)	our lessons relate to life outside of school.	22%	44%	21%	9%	4%	112
	The tests and misses match	36	57	11	6	1	
(f)	The tests and quizzes match the instruction I receive.	32%	51%	10%	5%	1%	111
		36	46	16	9	3	
(g)	My teachers give me extra help when I need it.	33%	42%	15%	8%	3%	110
	My teachers tell me how well	30	67	9	5	2	
h)	I do on my assignments and tests.	27%	59%	8%	4%	2%	113
	This school offers students a	16	35	27	21	10	
(i)	variety of extracurricular activities.	15%	32%	25%	19%	9%	109
	An adult at school tells me	33	52	12	8	7	
(j)	what I need to do to move to the next grade or to graduate.	29%	46%	11%	7%	6%	112



&n	ıbsp						
Но	w strongly do you agree or d	lisagree wit	h each of th	e following sta	atements?		
		Strongly Agree	Agree	Disagree	Strongly Disagree	Don't Know	Total Responses
	I am proud to go to this	27	57	18	5	5	
(a)	school.	24%	51%	16%	4%	4%	112
	have good friends at this	69	32	3	4	2	
(b)	school.	63%	29%	3%	4%	2%	110
	There is a teacher, counselor,	47	41	10	8	7	
(c)	or other staff member I can talk to about school problems.	42%	36%	9%	7%	6%	113
	There is a teacher, counselor, or other staff member I can	35	39	16	20	3	
(d)	talk to about personal problems.	31%	35%	14%	18%	3%	113
	Teachers and staff treat students fairly regardless of	31	47	14	15	5	
(e)	their backgrounds and differences.	28%	42%	13%	13%	4%	112
	I feel encouraged by my	32	63	11	4	2	
(f)	teachers to do the best I can in school.	29%	56%	10%	4%	2%	112
	Lam praised for doing good	23	51	15	9	11	
(g)	I am praised for doing good work at this school.	21%	47%	14%	8%	10%	109
	I have never equidered	40	23	17	20	11	
(h)	I have never considered dropping out of school.	36%	21%	15%	18%	10%	111

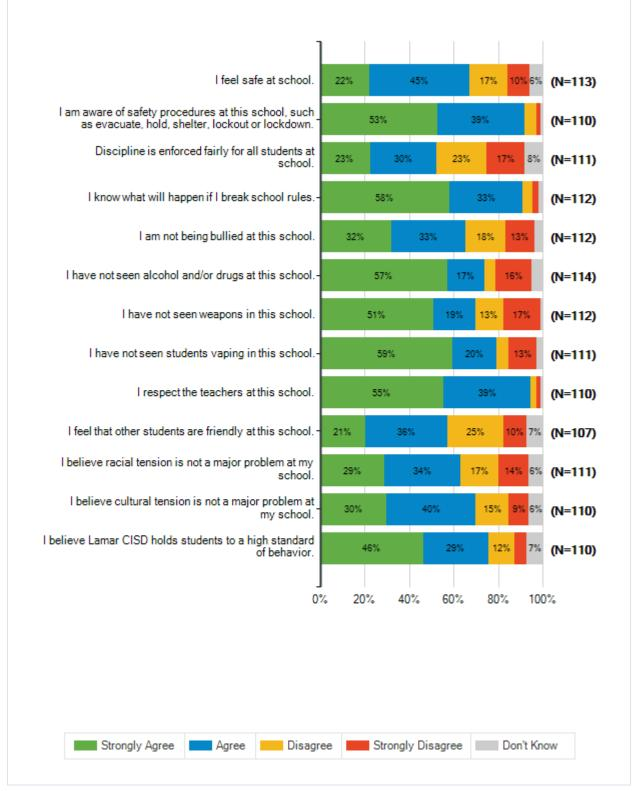


	lbsp			- f -11			
нс	w strongly do you agree or d	Strongly Agree	Agree	Disagree	Strongly Disagree	Don't Know	Total Response
	I receive support that	14	56	21	7	11	_
a)	addresses my individual needs.	13%	51%	19%	6%	10%	109
	I receive the support I need to	35	52	10	5	5	
b)	prepare for the next grade level/life after high school.	33%	49%	9%	5%	5%	107
	My taaahar(a) ia (ara ayailahla	21	57	22	4	7	
(c)	My teacher(s) is/are available when needed.	19%	51%	20%	4%	6%	111
		23	34	27	20	6	
(d)	I adapt to changes easily.	21%	31%	25%	18%	5%	110
		16	39	25	24	5	
e)	I handle frustrations well.	15%	36%	23%	22%	5%	109
	I can complete all my	20	51	24	9	6	
(f)	assignments in a timely manner.	18%	46%	22%	8%	5%	110
	I receive support that addres I receive the support I ne grade le		for the next	13% 5 33%	1%		(N=109) (N=107)
	My teacher(s) is/ar	e available wł	ien needed	19%	51%	20% 6% (N=111)
	I	adapt to char	nges easily	21% 31	% 25%	18% ((N=110)
		I handle frustr	ations well	15% 36%	23%	22%	(N=109)
	l can complete all my assign	ments in a tim	ely manner	18%	46%	22% 8%	(N=110)
) 0%	6 20% 4	40% 60%	80% 100%	5
	Strongly Agree	Agree	Disagre		gly Disagree	Don't Knov	

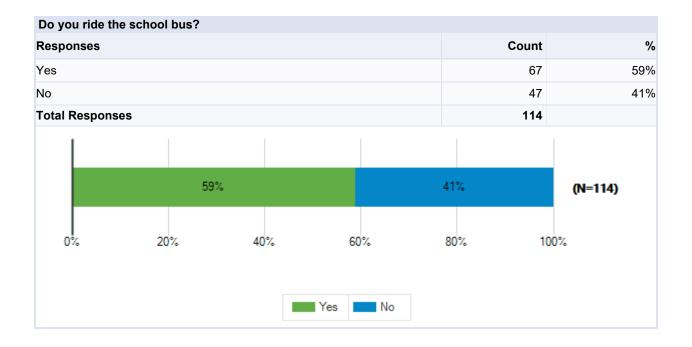
&n	bsp						
Но	w strongly do you agree or d	lisagree with	n each of th	e following st	atements?		
		Strongly Agree	Agree	Disagree	Strongly Disagree	Don't Know	Total Responses
	A principal, teacher, guidance counselor, or college &	0	0	0	0	0	
(a)	career facilitator has given me advice on how to apply for scholarships.	0%	0%	0%	0%	0%	0
	A principal, teacher, guidance counselor, or college & career facilitator has given	0	0	0	0	0	
b)		0%	0%	0%	0%	0%	0
	A principal, teacher, guidance counselor, or college &	0	0	0	0	0	
(c)	career facilitator has explored post-high school career and education paths with me.	0%	0%	0%	0%	0%	0
	т	nere were r	o respon	ses to this q	uestion.		
		lere were i	lo respons	ses to this q	uestion.		

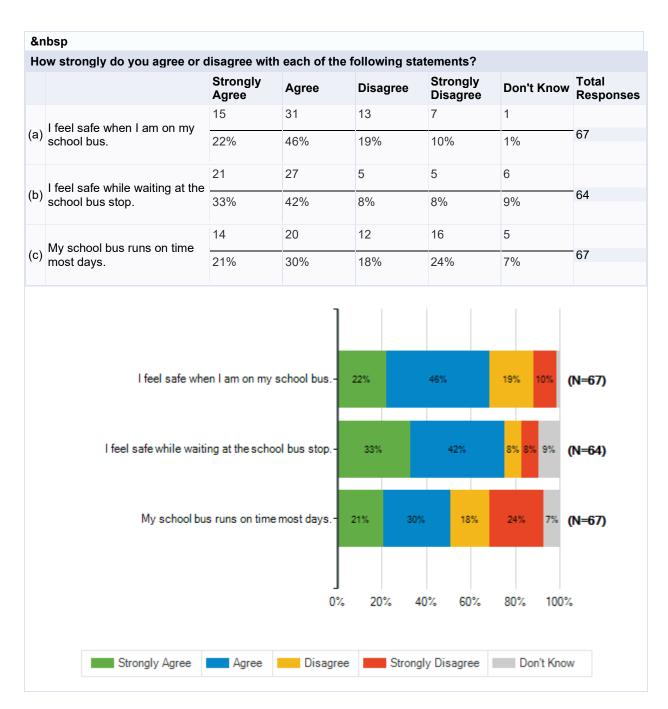
	w strongly do you agree or o	lisagree wit	h each of the	e following sta	atements?		
		Strongly Agree	Agree	Disagree	Strongly Disagree	Don't Know	Total Responses
	Mu nonceto (nu condicano, colo no c	66	38	5	4	1	
(a)	My parents/guardians ask me about my day at school.	58%	33%	4%	4%	1%	114
	My parents/guardians	26	40	32	12	4	
b)	participate in school activities with me.	23%	35%	28%	11%	4%	114
	My parents/guardians communicate with my	42	40	16	3	12	
(c)	teachers about how I am doing in school.	37%	35%	14%	3%	11%	113
	My parents/guardians or other family members help	57	33	9	9	4	
(d)	me with my homework if I ask.	51%	29%	8%	8%	4%	112
	My parents/guardians ask m	e about my <mark>d</mark> a	ay at school	58%		33%	N=114)
		-		58%		33% (N=114)
	My parents/guardians ask m My parents/guardians parti	-			35% 2		N=114) N=114)
	My parents/guardians parti My parents/guardians comm	cipate in scho	ool activities with me.		35% 2	8% 11% (
	My parents/guardians parti My parents/guardians comm about My parents/guardians or other	cipate in scho nunicate with how I am doin	ool activities with me. my teachers ng in school. ers help me	23%		8% 11% (14% 11% (N=114)
	My parents/guardians parti My parents/guardians comm about My parents/guardians or other	cipate in scho nunicate with r how I am doin family memb	ool activities with me. my teachers ng in school. ers help me	23% 37% 51%	35%	8% 11% (14% 11% (N=114) N=113) N=112)

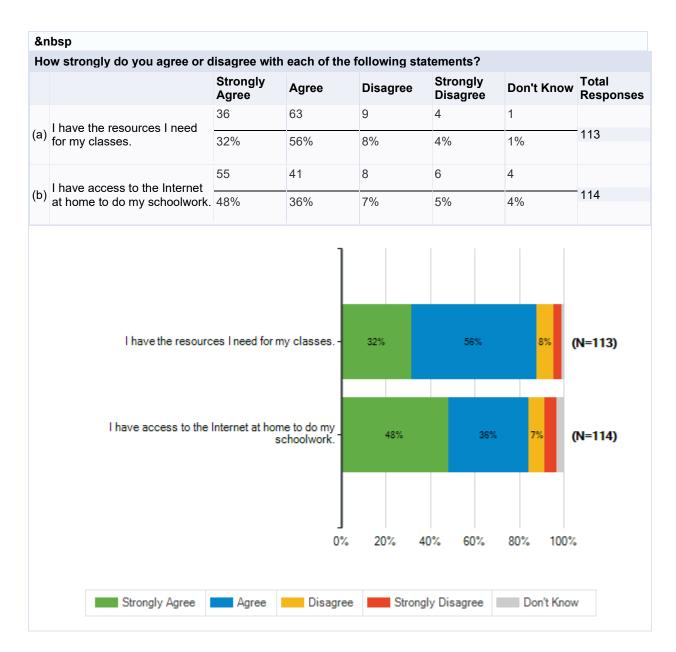
		Strongly Agree	Agree	Disagree	Strongly Disagree	Don't Know	Total Responses
		25	51	19	11	7	
(a)	I feel safe at school.	22%	45%	17%	10%	6%	113
	I am aware of safety	58	43	6	2	1	
(b)	procedures at this school, such as evacuate, hold, shelter, lockout or lockdown.	53%	39%	5%	2%	1%	110
		25	33	25	19	9	
(c)	Discipline is enforced fairly for all students at school.	23%	30%	23%	17%	8%	111
	I know what will happen if I	65	37	5	3	2	
(d)	break school rules.	58%	33%	4%	3%	2%	112
	I am not being bullied at this	36	37	20	15	4	
(e)	school.	32%	33%	18%	13%	4%	112
	I have not seen alcohol	65	19	6	18	6	
(f)	and/or drugs at this school.	57%	17%	5%	16%	5%	114
	I have not seen weapons in	57	21	14	19	1	
(g)	this school.	51%	19%	13%	17%	1%	112
	I have not seen students	66	22	6	14	3	
(h)	vaping in this school.	59%	20%	5%	13%	3%	111
	I receive the teachers of this	61	43	3	2	1	
(i)	I respect the teachers at this school.	55%	39%	3%	2%	1%	110
		22	39	27	11	8	
(j)	I feel that other students are friendly at this school.	21%	36%	25%	10%	7%	107
	I believe racial tension is not	32	38	19	15	7	
(k)	a major problem at my school.	29%	34%	17%	14%	6%	111
	I believe cultural tension is	33	44	16	10	7	
(I)	not a major problem at my school.	30%	40%	15%	9%	6%	110
	I believe Lamar CISD holds	51	32	13	6	8	
(m)	students to a high standard of behavior.	46%	29%	12%	5%	7%	110



	llying						
		Strongly Agree	Agree	Disagree	Strongly Disagree	Don't Know	Total Responses
	If I tell a teacher or other adult that someone is bullying me,	41	44	11	12	4	
(a)	that person will do something to help.	37%	39%	10%	11%	4%	112
	Students here make it clear	19	27	34	25	8	
b)	that bullying is not tolerated.	17%	24%	30%	22%	7%	113
	Taaahara hara maka italaar	68	32	6	5	1	
(c)	Teachers here make it clear that bullying is not tolerated.	61%	29%	5%	4%	1%	112
	If I tell a teacher or oth bullying me, that person v			37%	39%	10% 11% (N=112)
		will do somet	hing to help. [–] Illying is not	37%	39%		N=112) N=113)
	bullying me, that person v Students here make it	vill do somet t clear that bu	hing to help. ⁻ Illying is not tolerated. ⁻				-
	bullying me, that person v	vill do somet t clear that bu	hing to help. ⁻ Illying is not tolerated. ⁻		30%	22% 7% (-
	bullying me, that person v Students here make it	vill do somet t clear that bu	hing to help. ⁻ Illying is not tolerated. ⁻ Illying is not	17% 24%	30%	22% 7% (N=113)
	bullying me, that person v Students here make it	vill do somet t clear that bu	hing to help. ⁻ Illying is not tolerated. ⁻ Illying is not	17% 24% 61%	30%	22% 7% (N=113) N=112)
	bullying me, that person v Students here make it	vill do somet t clear that bu	hing to help. Illying is not tolerated. Illying is not tolerated.	17% 24%	30%	22% 7% (N=113) N=112)





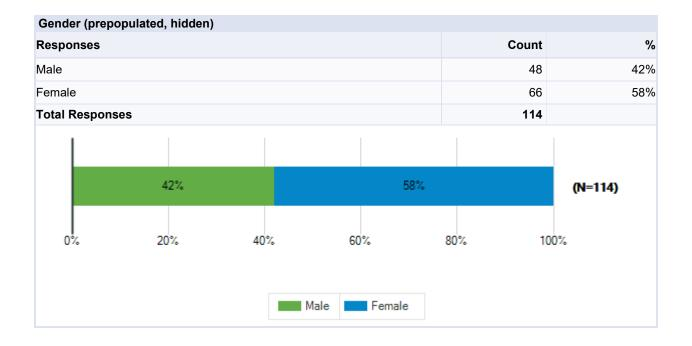


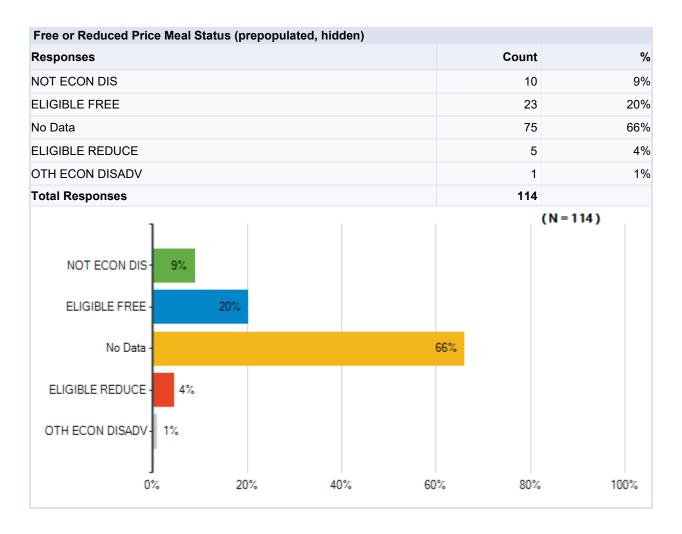
	bsp w strongly do you agree or d	lisagree witl	h each of the	following sta	atements?		
		Strongly Agree	Agree	Disagree	Strongly Disagree	Don't Know	Total Response
		17	51	25	14	7	
a)	My school is kept clean.	15%	45%	22%	12%	6%	114
	My school is well-maintained,	45	45	9	9	5	
D)	with working air conditioning and heat, good lighting and well-kept grounds.	40%	40%	8%	8%	4%	113
		My school is	kept clean	15% 45	% 22	°% 12% 6% (<u>N=114)</u>
	My school is well-ma conditioning and heat, go	intained, with	working air	15% 45 40%	% 22 40%		N=114) N=113)
	My school is well-ma conditioning and heat, go	intained, with	working air id well-kept -	40%			N=113)

		Strongly Agree	Agree	Disagree	Strongly Disagree	Don't Know	Total Responses
	All students have equitable	37	36	7	6	24	
	access and opportunity to succeed.	34%	33%	6%	5%	22%	110
	The district distributes	15	33	10	7	44	
	resources equitably to all schools in the district.	14%	30%	9%	6%	40%	109
	The campus equitably represents students and	23	32	6	8	41	
(c)	families of diverse backgrounds.	21%	29%	5%	7%	37%	110
	Our misulum materials and	15	28	6	11	49	
	Curriculum materials are culturally diverse.	14%	26%	6%	10%	45%	109
	All students have equitable	access and c	opportunity to succeed.	34%	33%	6% 22%	(N=110)
	All students have equitable The district distribute	s resources e	succeed.	34% 14% 30%	33% 9% 6%		(N=110) (N=109)
		s resources e schools i sents students	quitably to all n the district.	14% 30%		40%	
	The district distribute	s resources e schools i sents students of diverse b	quitably to all n the district. and families ackgrounds.	14% 30%	9% 6%	40% 37%	(N=109)

		Strongly Agree	Agree	Disagree	Strongly Disagree	Don't Know	Total Responses
	School leaders and staff at	51	39	5	5	13	-
(a)	my school are welcoming to families of all cultures.	45%	35%	4%	4%	12%	113
	School leaders and staff at my school are welcoming to	41	39	6	4	22	
(b)	families of all economic backgrounds.	37%	35%	5%	4%	20%	112
	School leaders and staff at my school are welcoming to	50	44	5	4	11	
(c)	families of all races/ethnicities.	44%	39%	4%	4%	10%	114
	School leaders and staff at	51	39	3	4	15	
(d)	my school are welcoming to families of all religions.	46%	35%	3%	4%	13%	112
	School leaders and staff at my school are welcoming to	56	37	2	7	8	
(e)	families who speak languages other than English.	51%	34%	2%	6%	7%	110
	School leaders and staff at my		elcoming to _ all cultures.	45%	35%	12% (N=113)
	School leaders and staff at my families of al	/ school are w Il economic ba		37%	35%	20% (N=112)
	School leaders and staff at my famili	school are w es of all races	elcoming to /ethnicities.	44%	39%	10% (N=114)
	School leaders and staff at my		elcoming to all religions.	46%	35%	13% (N=112)
	School leaders and staff at my families who speak lang			51%	34%	6% 7% (N=110)

Resp	onses				Count	%
5					114	100%
6					0	0%
,					0	0%
}	0				0%	
				0	0%	
0				0	0%	
1					0	0%
2					0	0%
otal	Responses	5			114	
-						(N=114)
5-						100%
6 -	0%					
7-	0%					
8-	0%					
9 -	0%					
10 -	0%					
11 -	0%					
12 -	0%					

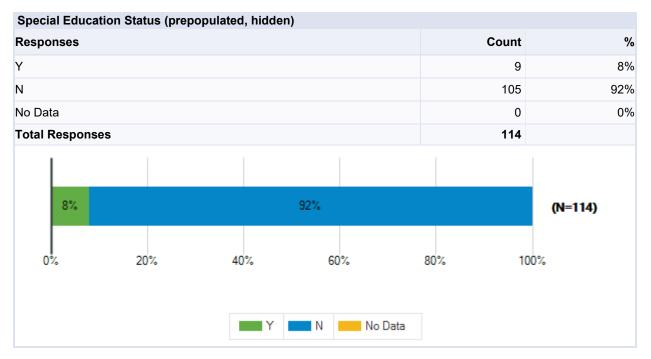


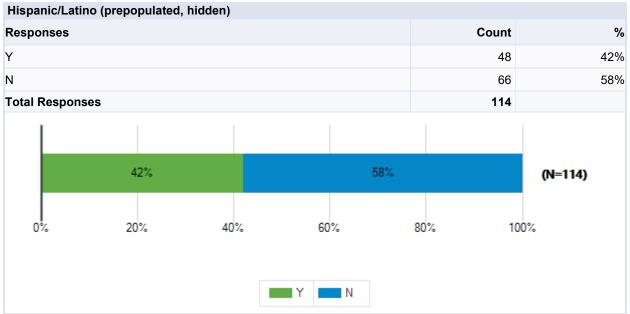


Language Spoken at Home(prepopulated, hidden)		
Responses	Count	%
AFRIKAANS	0	0%
AKAN	0	0%
ALBANIAN, TOSK	0	0%
AMHARIC	0	0%
ARABIC	3	3%
BALINESE	0	0%
BENGALI	0	0%
BOSNIAN	0	0%
BURMESE	0	0%
CAMBODIAN	0	0%
CANTONESE	0	0%
CEBUANO	0	0%
CHAOCHOW/TEOCHIU	0	0%
CHINESE	0	0%
CROATIAN	0	0%
CROW	0	0%
CZECH	0	0%
EFIK	0	0%
ENGLISH	62	54%
ESKIMO	0	0%
ESTONIAN	0	0%
ETHIOPIC	0	0%
EWE	0	0%
FARSI	1	1%
FINNISH	0	0%
FRENCH	1	1%
FUKIEN/HOKKIEN	0	0%
GERMAN	0	0%
GUJARATI	1	1%
HAINANESE	0	0%
HAITIAN-CREOLE	0	0%
НАККА	0	0%
HAUSA	0	0%
HEBREW	0	0%
HINDI	0	0%
HUNGARIAN	0	0%
IBO/IGBO	1	1%
ILONGGO	0	0%

INDONESIAN	0	0%
ITALIAN	0	0%
JAPANESE	0	0%
KACHE	0	0%
KONKANI	0	0%
KOREAN	0	0%
KRIO	0	0%
KURDISH	0	0%
LAOTIAN	0	0%
LINGALA	0	0%
LITHUANIAN	0	0%
LUGANDA	0	0%
MALAY	0	0%
MALAYALAM	0	0%
MANDARIN	0	0%
MANDE	0	0%
MARATHI	0	0%
NATIVE AMERICAN LANGUAGES	0	0%
NEPALI	0	0%
NORWEGIAN	0	0%
No Data	0	0%
ORIYA	0	0%
OTHER LANGUAGES	1	1%
PANJABI	0	0%
PASHTO	0	0%
PILIPINO	0	0%
POLISH	0	0%
PORTUGUESE	1	1%
RUSSIAN	0	0%
SAMOAN	0	0%
SERBIAN	0	0%
SHANGHAI	0	0%
SHONA	0	0%
SIKKIMESE	0	0%
SINDHI	0	0%
SINHALESE	0	0%
SOMALI	0	0%
SOTHO	0	0%
SPANISH	39	34%
SWAHILI	0	0%
SWEDISH	0	0%

TAIWANESE/FORMOSAN/MIN NAN	0	0%
TAMIL	0	0%
TELUGU	1	1%
ТНАІ	0	0%
TIBETAN	0	0%
TIGRINYA	0	0%
TIWA	0	0%
TURKISH	0	0%
UKRAINIAN	0	0%
URDU	2	2%
VIETNAMESE	0	0%
YORUBA	1	1%
Total Responses	114	





Race/Ethnicity (prepopulated, hidden)		
Responses	Count	%
White	62	54%
Asian	10	9%
American Indian or Alaskan Native	2	2%
Black or African American	40	35%
Native Hawaiian or Other Pacific Islander	0	0%
Total Responses	114	
White - 54 Asian - 9% American Indian or Alaskan Native - 2% Black or African American - 35% Native Hawaiian or Other Pacific Islander - 0% 0% 20% 40%		80% 100%

